

2025 demand\*

0 Millions

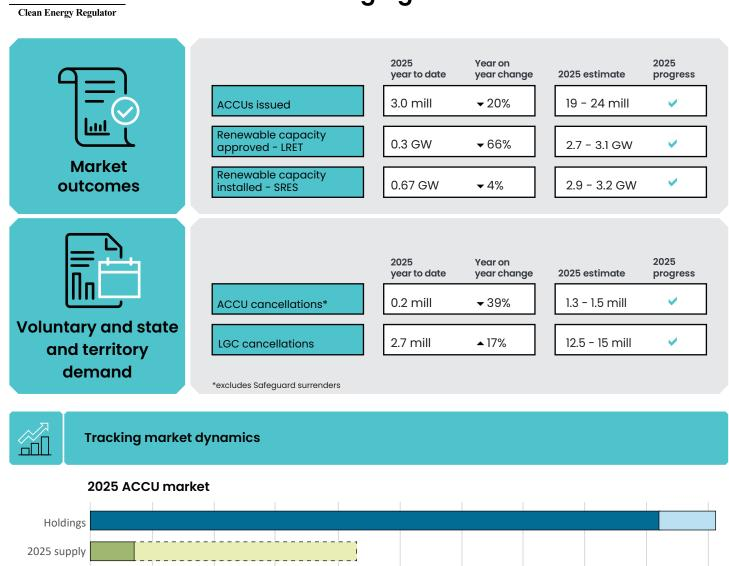
5

ANREU holdings (as at 31 Mar 2025)

10

15

## 2025 March quarter market outcomes and tracking against estimates



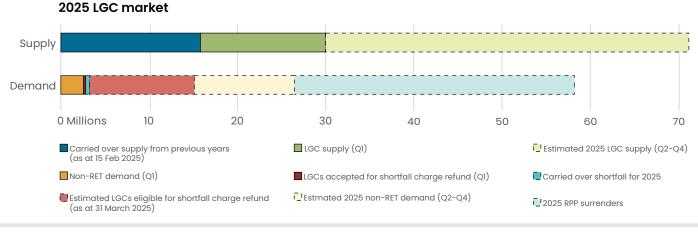
\*This demand represents ACCU cancellations and deliveries against Commonwealth carbon abatement contracts. The difference between 2025 supply and demand is around 14 million ACCUs, which will likely be accumulated for future use, such as meeting Safeguard compliance obligations

■ Safeguard demand (Q1) ■ Commonwealth contract deliveries (Q1) ■ Non-Commonwealth demand (Q1)

20

Cost containment measure

Estimated 2025 ACCU issuance (Q2-Q4)



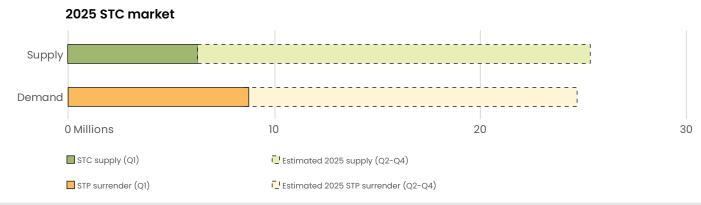
35

40

30

50

45



LIST OF ACRONYMS

GW

mill

ACCU AUSTRALIAN CARBON CREDIT UNIT ANREU AUSTRALIAN NATIONAL REGISTRY OF EMISSIONS UNITS GIGAWATTS LGC LARGE-SCALE GENERATION CERTIFICATE LRET

LARGE-SCALE RENEWABLE ENERGY TARGET MILLION

RENEWARI F ENERGY TARGET RPP RENEWABLE POWER PERCENTAGE SRES SMALL-SCALE RENEWABLE ENERGY SCHEME STC SMALL-SCALE TECHNOLOGY CERTIFICATE SMALL-SCALE TECHNOLOGY PERCENTAGE

RET

STP